


Reducing Your Patch Cycle to Less Than 5 Days

A "Vulnerabilities Exposed" Webcast

Paul Asadoorian & Jack Daniel

Skepticism

I can reduce my patch cycle to less than 5 days?



And spoons don't really sound like airplanes?



Who, What, When, Where, Why, How?

- · Who: You, management, administrators
- Why: Yes, you can, but first, why should you?
- How: Then, how can you reduce your patch cycle?
- What: Finally, what can you use to make it easier?
- When: Now is good. Well, at least after you finish watching this webcast.



Why?





Known Vulnerabilities Cause Problems

- Most exploits are used against known vulnerabilities with a known patch
- Attacks using zero-day exploits aren't main pain point for organizations
- Mandiant M-Trends, Trustwave GSR, and Verizon DBIR tell us to patch our stuff





Third Parties....

KuvatON.com



THIRD PARTY FACE PALM

For when there is so much fail.... you need that extra bit of outside help..



Third-party Software Hurts Us

March 14, 2013: 86% of vulnerabilities discovered in the most popular 50 programs in 2012 were in non-Microsoft (or "third-party") programs. The result was published today in the Secunia Vulnerability Review 2013.

https://secunia.com/blog/359/
















First, a Story...

- The Needle in the Haystack
 Draws Blood
 - By Paul Asadoorian and Jack Daniel





Attacker on Your Network

- It happens! (Malware, Physical Access, Compromise, Social Engineering, etc...)
- First Goal: Find users and high-profile target systems
 - Domain controllers
 - File servers
 - Domain administrators





Enumerate Local Accounts

10.0.160.82

1

Service: cifs

445 / tcp

```
gs (id 500, Administrator account)
              1, Guest account)
              mote Control Users (id 1001)
              r (id 1002)
 Ad
 Of
              Assistance Helpers (id 1003)
 SO
              QLServerADHelperUser$CORPBT-23566 (id 1004)
              5SOLBrowserUser$CORPBT-23566 (id 1005)
              QLUser$CORPBT-23566$SQLEXPRESS (id 1006)
 SQ
              AgentUser$CORPBT-23566$SQLEXPRESS (id 1007)
 He
              pdaters (id 1008)
              G (id 1010)
              1011)
              SUser$CORPBT-23566$MSSQLSERVER (id 1012)
S0
- So
              016)
- ha
              017)
              (id 1018)
- Ha
```

Note that, in addition to the Administrator and Guest accounts, Nessus has enumerated only those local users with IDs between 1000 and 1200. To use a different range, edit the scan policy and change the 'Start UID' and/or 'End UID' preferences for this plugin, then re-run the scan.



Seek Out Easy Vulnerabilities

- One of the best choices: MS08-067
- Penetration testers
 celebrate its birthday
- Exploits are super reliable and give attacker system-level privileges





Dump Hashes & Crack Passwords

Re-use local administrator credentials/hashes to gain access to other systems



Enumerate Domain Admins

C:\WINDOWS\system32>net group /domain "Domain Admins" net group /domain "Domain Admins" The request will be processed at a domain controller for domain axiadev.corp. Domain Admins Group name Designated administrators of the domain Comment Members springs viceaccount tip stServices tion nn js egation dmin teradmin gServices ir



The command completed successfully.

Impersonate a Domain Admin

```
<u>meterpreter</u> > list tokens -u
Delegation Tokens Available
           ckD
           st
           MAdmin
           ra
           TY\SYSTEM
Impersonation Tokens Available
AMHC\vermara
NT AUTHORITY\ANONYMOUS LOGON
<u>meterpreter</u> > impersonate_token AM
                                               bra
[+] Delegation token available
[+] Successfully impersonated user A
                                                  ra
<u>meterpreter</u> >
```



Game Over





Moral of the Story

- You must keep up with patches on ALL of your systems
- You must identify easily-exploitable vulnerabilities and patch them FAST





Who?






"I FIND YOUR LACK OF FAITH DISTURBING."



Step 1 – Define

- Policy What you will do and where you will do it
- Procedures How you will do it and who you will do it with
- Get management to sign off on both of the above



if you don't know how to use them, they will never be enough



Step 2 – Communication & Process

 Communicate your policy and procedures to the right people!

Management, security, administrators, and end

users





How? (Not Magic)





Step 3 – Find Them All

- Scan your network (frequently)
- Perform authenticated vulnerability scans
 - Servers & desktops
 - Network infrastructure
 - Virtualization platform
 - Storage systems
- Sniff your network for vulnerabilities
- Mine your logs for data



Ninja convention



Application Discovery

- Get rid of applications not supported or not in use
- Reduce your attack platform
- Less stuff to patch





Passively Detect Applications

Application Summary \$ Sort Options Q Filter Application			Q Filter Applications
low	Yahoo Messenger		2
low	Apple iTunes		1
info	Google Chrome		2
info	Adobe Flash Player		1
Info	Apple Safari		1
info	Mozilla Firefox		1



The Patch Management Struggle



Our systems are missing patches!



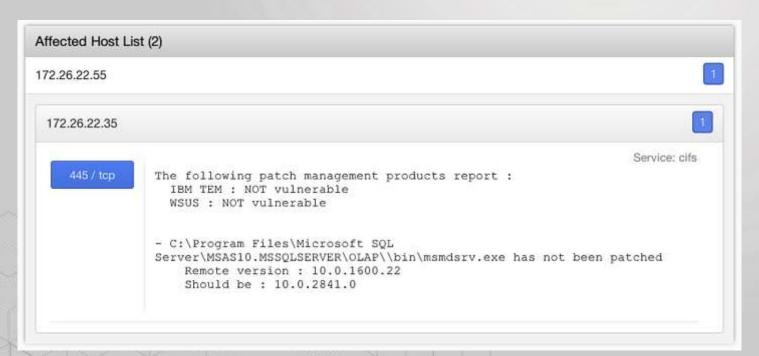
Security Guy

Sysadmin



Patch Management

- Integrate vulnerability scanning with Patch Management
- Reduces troubleshooting time





Detect Early

- Vulnerability detection happens in many ways
 - Active scanning
 - Credentialed scanning
 - Passive scanning
 - Log analysis
- Find smaller issues now, before they become larger ones





Step 4 – Prioritize & Fix

- Patch fewer things faster with more impact
- Group your vulnerabilities by:
 - Exploitability
 - Severity *
 - o Critical Systems *
 - Software
 - 。Age

* Warning! Danger!



Testing Your Patches

- Look at what has been patched first, are they working? Testing done for you!
- Microsoft also does A LOT of testing for you
 - Microsoft also pulls patches back

Your ability to rollback a patch needs to be equal or greater than your ability to apply a patch





Step 5 – Lather, Rinse, & Repeat

- While:; do
 - Discover Find all vulnerabilities
 - Test Make sure patches work
 - Apply Implement patches
 - Discover Ensure remediation worked



What?

- Nessus® Active and credentialed scanning
- Passive Vulnerability Scanner[™] (PVS[™]) Find the leaks

 SecurityCenter Continuous View[™] – Logs as a source for vulnerability information



Nessus



- Credentialed patch auditing
- Patch management Integration
- Detect mobile vulnerabilities
- Discover remotely-exploitable vulnerabilities





PVS



- Passively detect
 - 。 Hosts
 - Mobile devices
 - Services
 - Applications
 - Vulnerabilities
 - Connections and trust relationships



SecurityCenter

- Complete, real-time enterprise vulnerability management
- Combine data from Nessus, PVS, LCE, and other sources
- Hundreds of pre-built dashboards and reports
- Workflow management with process automation and ticketing



Tenable Resources



Blog:

http://blog.tenable.com



Podcast:

http://www.tenable.com/podcast



Videos:

http://www.youtube.com/tenablesecurity



Discussion portal:

https://discussions.nessus.org



Buy Nessus, Perimeter Service, Training, & Bundles:

https://store.tenable.com

Become a Tenable Partner:

https://www.tenable.com/partners



Try SecurityCenter and Nessus now


For more information or to evaluate SecurityCenter Continuous View:

http://www.tenable.com/products/securitycenter-continuous-view

Evaluate Nessus free for 15 days:

http://www.tenable.com/products/nessus/evaluate







Thank You

Contact us:

Paul Asadoorian – <u>paul@nessus.org</u> Jack Daniel – <u>jdaniel@tenable.com</u>

"Vulnerabilities Exposed" webcast #2:

September 24 at 2 pm EDT

Addressing the Challenges of Virtualization

